

» Quality color display with LED backlighting

# » Complete HMI family

» Comprehensive features

# A complete HMI family...

Omron's new NB HMI series is simply as smart and as dependable as it looks. A feature-rich HMI with Omron's high quality extending throughout the complete series, this new HMI generation offers you the utmost in reliability. The logical choice for use with Omron's popular CP1 family of compact machine controllers, the NB series has just the right model to suit your application, no matter for what branch of industry.

Available with screen sizes from 3.5 to 10 inches, the NB series is not only complete, but also has many outstanding design features that will make it easy to create attractive HMI applications.

The combination of high quality and rich features add up give outstanding value for an HMI in the economy class. The NB-Designer software to create your HMI application is free of charge and can be downloaded from our website.









The robust TFT, color touch LCD gives excellent visibility and features long-life (50,000 hours) LED backlighting. Screen sizes range from 3.5 to 10 inches.

- LED backlighted TFT LCD
- Wide viewing angle
- More than 65,000 display colors
- Stores up to 120 MBs of screen data



# Smart design

When developing the NB series, we considered every aspect of the design to give you maximum flexibility. A typical example is the portrait or landscape display mode.

- Portrait or landscape display
- Connection to Omron and non-Omron devices, e.g. PLCs/ inverters
- Serial, USB or Ethernet connectivity
- PictBridge printer connection



# Saves you time

The NB series has many useful features that will make it easy to create and maintain your projects, such as the USB memory stick support.

- USB memory stick support
- Animations and easy-to-use functions
- Multi-language support and
  tool
- On/off-line simulation

# Turn your idea into an application...

The NB series gives you all the features and functionality to easily create intuitive operator screens really quickly. Features such as window handling give you many screen-creation possibilities, while texts can be defined in up to 32 languages. Furthermore, off-line simulation enables you to quickly test your project.



## Flexible window handling

Your scope to create screens for your project using the familiar window concept was never greater than with the NB series. Three standard windows maximize your creative freedom: 1) Basic for general or pop-up screens, 2) Common for fixed or template screens and 3) Fast Selection for menu screens. Besides the standard window, you can also show 'window-in-window' using the indirect window component. And you can manage pop-up windows using the direct window component. Furthermore, the NB series also supports bottom windows and transparency for pop-up windows.



# Extensive language support

Currently supporting 32 languages, you will find it easy to manage texts with the NB series. Thanks to the Text Library function, you can store the texts used many times in a project. Similarly, you can also store the text for a component supporting multiple states (ON/OFF), using a text for each state. And you can do this together with the font setting for each language.

X/Y plot

Alarm

ent RECIPE
TREND Graph

put METER animation
CALE BITMAP

vector

# exactly how you want it!







## Easy remote access

Now NB series gives you a possibility to monitor from remote. You can use your PC or Tablet PC to see what's going on your HMI. No extra software is needed to install, just start your web browser and specify the NB device you want to see. Now you have your NB screen right in front of you where ever you are. Also you can operate your screen as required.

Support OS Support web browser
Windows7/8 Internet Explorer8/9/10
Safari6

### Easy animation

The NB series gives you many possibilities to create animations easily and quickly. Moving components can be created easily and in many ways. For example, you may want to show a different status with text and graphics, or showing free or trajectory movement while changing the displayed graphic. All of this can be done by simply configuring the status, X/Y coordinates and corresponding address.

#### **Powerful Macros**

Thanks to its powerful macros, the NB series also allows you to do even more, such as perform calculations and comparisons or iterations, and mathematical functions. It also enables you to draw graphics and patterns on the NB screen, as well as writing / reading a value from or to the local memory and the memory of a connected device.

# The logical choice for your machine

The feature-rich NB series has everything you will need for creating applications for a wide range machines and in many industries, for example, packaging, food, plastics and textiles. From a simple lid placing or loading/unloading machine right up to an in-line filling or sealing /labeling packaging machine. And last but not least, Omron's latest NB-Designer software can be downloaded free of charge and at any time from our website.



#### Always informed about alarms

Event monitoring (alarming) is both flexible and easy to use. Not only do you have the possibility to enter bit and word alarms for on/off or on-condition triggering, there is also the possibility to use different fonts and color to indicate varying degrees of status and priorities. Specific alarms are indicated with an audible buzzer sound, as well as by an accompanying text message, and you can even create pop-up alarms for situations where immediate action has to be taken.



#### Easy data presentation

Graphical representation of real-time and historical data is easy with the NB series. As well as display of time sampling and trending data, you have the option to save sampling data (max. 16 consecutive words) of basic real-time trending data. And you can plot using x/y coordinates, in which case sampling can be done via single or multiple points and with historical data. Furthermore, data can be presented in a variety of ways, such as sampling points using x and y components.



#### Multiple security options

Protecting your developed project with a password using the NB series is both a simple and secure matter. Among the comprehensive security options is the possibility to define up to 16 minimum security levels on screens, buttons and inputs, and you can set up to 32 specific permission controls for each operator. There is also a register condition (bit/word) control for a check of actual condition against a predefined value, and a standard operator confirmation check to confirm that critical actions have been performed by the operator.



## Direct connection with safety

The NB series can be directly connected to Omron's G9SP Safety Controller via RS-232C serial communications.

Direct connection allows you to easily monitor details of errors that occur in the G9SP series and operation status, which contributes to reduce machine downtime. Now you do not need to create the program that was previously required for data exchange between the G9SP and HMI through PLC.







# The perfect partner for CP1

With its large range of screen sizes, ample specifications, rich functionality and proven Omron high quality, the new NB series has everything you need in a compact HMI to accompany Omron's popular CP1 Compact Machine Controller range. The CP1 offers increasing degrees of sophistication to perfectly match your specific automation requirement and connection to the NB series is possible via Serial or Ethernet. Similarly, data transfer of recipes between HMI and PLC (with data back-up to external memory if required) is easy and the recipe screen format is freely selectable, or can be a standard table if preferred.



# **Programmable Terminals**

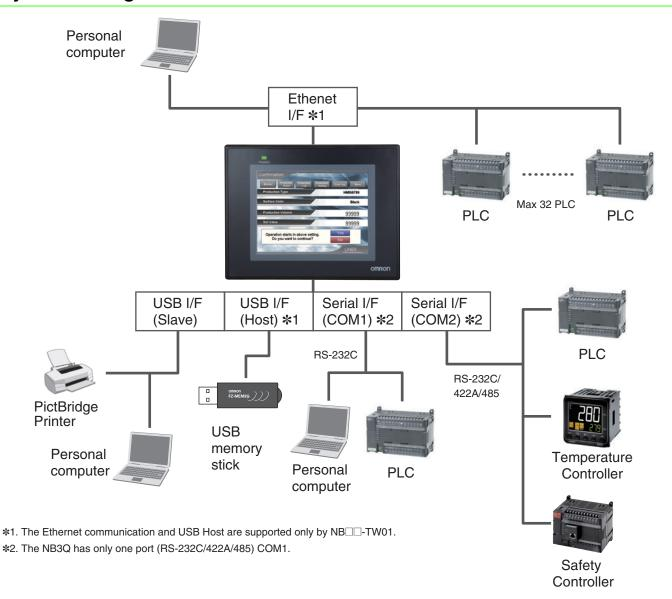
# **NB** series

# The feature-rich, economic programmable terminal

- More than 65,000 display colors TFT, color touch-screen for all models
- · Available in sizes ranging from 3 to 10 inches
- Long-life LED backlight
- Serial, USB or Ethernet communication
- USB memory stick support



# **System Configuration**



Windows is registered trademarks of Microsoft Corporation in the USA and other countries.

Microsoft product screen shot(s) reprinted with permission from Microsoft Corporation.

Safari is trademark of Apple Inc., registered in the U.S. and other countries.

Other company names and product names in this document are the trademarks or registered trademarks of their respective companies. The product photographs and figures that are used in this catalog may vary somewhat from the actual products.

# **Ordering Information**

# **Programmable Terminals**

Product name	Specifications	Model
NP2O	3.5 inch, TFT LCD, Color, 320 × 240 dots	NB3Q-TW00B
NB3Q	3.5 inch, TFT LCD, Color, 320 × 240 dots, USB Host, Ethernet	NB3Q-TW01B
NB5Q	5.6 inch, TFT LCD, Color, 320 × 234 dots	NB5Q-TW00B
	5.6 inch, TFT LCD, Color, 320 × 234 dots, USB Host, Ethernet	NB5Q-TW01B
NB7W	7 inch, TFT LCD, Color, 800 × 480 dots	NB7W-TW00B
NB/W	7 inch, TFT LCD, Color, 800 × 480 dots , USB Host, Ethernet	NB7W-TW01B
NB10W	10.1 inch, TFT LCD, Color, 800 × 480 dots , USB Host, Ethernet	NB10W-TW01B

# **Options**

Product name	Specifications	Model	
Software	Supported Operating Systems: Windows 10, Windows 8.1, Windows 8, Windows 7, Windows Vista <sup>®</sup> , Windows XP (SP3 or higher).  Note: Except for Windows XP 64-bit version Download from Omron's regional websites.	NB-Designer <b>≭</b>	
NB-to-PLC Connecting cable	For NB to PLC via RS-232C (CP/CJ/CS), 2m	XW2Z-200T	
	For NB to PLC via RS-232C (CP/CJ/CS), 5m	XW2Z-500T	
	For NB to PLC via RS-422A/485, 2m	NB-RSEXT-2M	
	For the NB3Q contains 5 sheets	NB3Q-KBA04	
Dianlas, protective about	For the NB5Q contains 5 sheets	NB5Q-KBA04	
Display protective sheets	For the NB7W contains 5 sheets	NB7W-KBA04	
	For the NB10W contains 5 sheets	NB10W-KBA04	
Attachment	Mounting bracket for NT31/NT31C series to NB5Q series	NB5Q-ATT01	

Note: Use a standard USB cable (Type A male to Type B male) or standard Ethernet cable (10 BASE-T/100 BASE-TX twisted-pair cable) to connect the NB series to software (personal computer).

Use a standard Ethernet cable (10 BASE-T/100 BASE-TX twisted-pair cable) to connect the NB series to a PLC. For detail, refer to the NB

Series Setup Manual (Cat. No. V107).

- \*The NB5Q-TW01B and NB7W-TW01B are supported by NB-Designer version 1.10 or higher.
- \* The NB3Q-TW0□B and NB10W-TW01B are supported by NB-Designer version 1.20 or higher.

# **System Configuration**

Items	Minimum Configurations	
Operating System (OS)	Microsoft Windows XP (SP3 or higher) Microsoft Windows Vista (32-bit or 64-bit edition) Microsoft Windows 7 (32-bit or 64-bit edition) Microsoft Windows 8 (32-bit or 64-bit edition) Microsoft Windows 8.1 (32-bit or 64-bit edition) Microsoft Windows 10 (32-bit or 64-bit edition)	
CPU	Windows computers with CPU recommended for OS	
Memory	512 MB or more	
Hard Disk	2.5 GB or more, with the disk space more than 800 MB at least	
Display	Supports the display with resolution of $800 \times 600$ and 16-bit high color (1024 $\times$ 768 and 32-bit true color are recommended.) .	
Communication ports	RS-232C Port, USB Port, Ethernet Port	

# **Recommended USB Memory**

Product name	Specifications	Model
USB memory stick	Capacity: 2 GB	FZ-MEM2G
	Capacity: 8 GB	FZ-MEM8G

# **NB Series**

# **Specifications**

# НМІ

Specifications	NB	3Q	NB	5Q	NB7W		NB10W
Specifications	TW00B	TW01B	TW00B	TW01B	TW00B	TW01B	TW01B
Display type	3.5" TFT LCD		5.6" TFT LCD		7" TFT LCD		10.1" TFT LCD
Display resolution (H x V)	320	× 240	320	× 234	800 × 480		800 × 480
Number of colors		65,536					
Backlight		LED					
Backlight lifetime	50,000 hours of operating time at the normal temperature (25 °C)*						
Touch panel	Analog resistance membrane, resolution 1024 × 1024, life: 1 million touch operations						erations
Dimensions in mm (H $\times$ W $\times$ D)	103.8 × 129.8 × 52.8					210.8 × 268.8 × 54.0	
Weight	300 g max.	305 g max.	620 g max.	627 g max.	710 g max.	715 g max.	1525 g max.

<sup>\*</sup>This is the estimated time when the luminous intensity is decreased by 50% per LED at room temperature and humidity. It is a typical value.

# **Functionality**

Specifications	NB	3Q	NB	35Q	NB7W		NB10W
Specifications	TW00B	TW01B	TW00B	TW01B	TW00B	TW01B	TW01B
Internal memory			128M	IB (including sy	stem area)		
Memory interface		USB Memory		USB Memory		USB Memory	USB Memory
Serial (COM1)	(not iso Transmission 15m Max. 500m Max. (F	422A/485 blated), on distance: (RS-232C), RS-422A/485), D-Sub 9-pin					
Serial (COM2)				Transmission		n Max. (RS-232 Im Max. (RS-42	, , , , , , , , , , , , , , , , , , ,
USB Host	Equivalent to USB 2.0 full speed, type A, Output power 5V, 150mA						
USB Slave	Equivalent to USB 2.0 full speed, type B, Transmission distance: 5m						
Printer connection	PictBridge support						
Ethernet		10/100 base-T	10/100 base-T 10/100 base-T 10/100				10/100 base-T

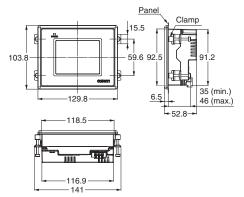
#### General

Specifications	NB	3Q	NB5Q		NB7W		NB10W	
Specifications	TW00B	TW01B	TW00B	TW01B	TW00B	TW01B	TW01B	
Line voltage	20.4 to 27.6 VDC (24 VDC -15 to 15%)							
Power consumption	5 W	5 W 9 W 6 W 10 W 7 W 11 W 14 W						
Battery lifetime	5 years (at 25 °C) *							
Enclosure rating (front side)	Front operation part: IP65 (Dust proof and drip proof only from the front of the panel)							
Obtained standards	EC Directives, KC, cUL508							
Operating environment	No corrosive gases.							
Noise immunity	Compliant with IEC61000-4-4, 2KV (Power cable)							
Ambient operating temperature	0 to 50 °C							
Ambient operating humidity	10% to 90% RH (without condensation)							

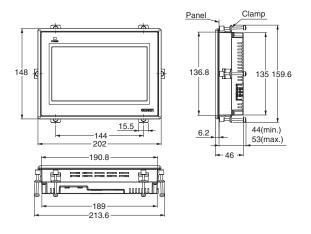
**Note:** Flash memory can be written to up 100,000 times. \*OMRON accepts NB unit including the display device for repair and analysis within five years of the manufacture date.

Dimensions (Units: mm)

# NB3Q

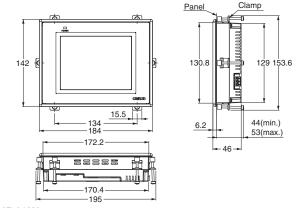


NB7W

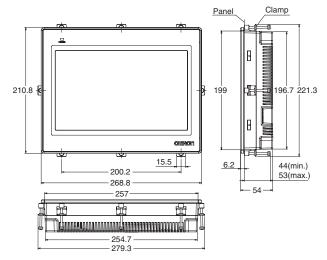


Model	Panel cutout (H × V mm)
NB3Q	119.0 (+0.5/-0) × 93.0 (+0.5/-0)
NB5Q	172.4 (+0.5/-0) × 131.0 (+0.5/-0)
NB7W	191.0 (+0.5/-0) × 137.0 (+0.5/-0)
NB10W	258.0 (+0.5/-0) × 200.0 (+0.5/-0)

#### NB5Q



NB10W



Applicable panel thickness: 1.6 to 4.8 mm

# **Related Manuals**

Cat. No	Model	Name
V106	NB-Designer	NB Series NB-Designer Operation Manual
V107	NB3Q, NB5Q, NB7W, NB10W	NB Series Setup Manual
V108	NB3Q, NB5Q, NB7W, NB10W	NB Series Host Connection Manual
V109	NB3Q, NB5Q, NB7W, NB10W	NB Series Startup Guide

# **NB Series**

#### NB3Q/NB5Q/NB7W/NB10W



Ethernet I/F

Serial I/F (COM1) RS-232C \* Serial I/F (COM2) RS-232C/422A/485 \*

\* The NB3Q has one serial port COM1 (RS-232C/422A/485) only.

# [Ethernet Communications]

## OMRON

- · CP Series
- · CJ/CJ2/CS/NJ/NX1P Series

#### Mitsubishi

- · L Series (CPU Ethernet port)
- · QnU Series (CPU Ethernet port)
- · QnUDV Series (CPU Ethernet port)
- · Q Series/L Series
- (Ethernet Communication Unit)
- · FX Series (Communication expansion board)

### **KEYENCE**

· KV Series (KV-5000)

### <u>Si</u>emens

- · S7-200 (Smart) Series
- · S7-300 Series
- · S7-1200 Series

### Allen-Bradley (Rockwell)

· MicroLogix Series

#### Modbus

· Modbus TCP Slave

# [Serial Communications]

## **OMRON**

- · CP Series
- · CJ/CJ2/CS/NX1P Series
- · C Series
- · G9SP Series

#### Mitsubishi

- · FX Series (CPU)
- · FX Series (Communication expansion board)
- · Q Series (CPU)
- · QnU Series (CPU)
- · Q Series/L Series (Serial Communication Unit)

## KEYENCE

· KV Series (KV-3000)

## **Panasonic**

· FP Series

#### Siemens

- · S7-200 Series
- · S7-300/400 Series

#### **Allen-Bradley (Rockwell)**

- · SLC500/MicroLogix Series
- · CompactLogix/ControlLogix Series

## Schneider

- · TSX-Micro/Premium/Nano Series
- · Twido Series

## **GE Fanuc**

- · Series 90-30
- · VersaMax/VersaMax Micro & Nano Series

#### Delta

· DVP Series

## LG (LS)

- · Master-K Series
- · XGT Series

# Modbus

- · Modbus ASCII
- · Modbus RTU
- · Modbus RTU Slave
- · Modbus RTU Extend
  - --- OMRON: Temperature Controller E5CC/E5EC, Inverter 3G3MX2-V1 or later

Company	Series		Model			
		Ethernet communication	Serial communication			
	CP Series	CP1L-EM/-EL (Built-in Ethernet port) CP1H, CP1L, CP1E (CP1W-CIF41 Option Board required)	CP1H, CP1L, CP1E			
OMRON	CJ/CJ2/CS/NJ/NX1P Series	CJ1W-ETN21/EIP21 CS1W-ETN21/EIP21 CJ2H-□□□-EIP, CJ2M-CPU3□ NJ□01 NX1P2-□□□□	CJ1_, CJ2_, CS1_ NX1P2 (NX1W-CIF_ Option Board required)			
	C Series		C200HX/HG/HE(-Z) CQM1H CPM1□/2□			
	G9SP Series		G9SP-N□□□ (CP1W-CIF01 Option Board required)			
	* For connectable OMRON PLC m Manual (Cat. No. V106).	odels, refer to the Appendices in the				
	FX Series (Port built into CPU)		FX1N/1NC/2N/2NC/3G/3GC FX1S FX3U/3UC/3S			
	FX Series (Communication expansion board)	FX3U-ENET-L	FX-485ADP/485BD/232BD			
	Q Series (Port built into CPU)		Q00, Q00J, Q01, Q02, Q02H, Q06H, Q12H, Q25H			
Mitsubishi	QnU Series (Port built into CPU)	Q03UDE, Q04UDEH, Q06UDEH, Q10UDEH, Q13UDEH, Q20UDEH, Q26UDEH, Q50UDEH, Q100UDEH	Q00UCPU, Q01UCPU, Q02UCPU, Q03UD, Q04UDH, Q06UDH			
	QnUDV Series (Port built into CPU)	Q26UDV				
	Q Series (Communication Unit)	QJ71E71-100	QJ71C24/-R2 QJ71C24N/-R2/-R4			
	L Series (Port built into CPU)	L02CPU/-P, L06CPU/-P, L26CPU/-P/-BT/-PBT				
	L Series (Communication Unit)	LJ71E71-100	LJ71C24/-R2			
KEYENCE	KV Series (Port built into CPU)	KV-5000	KV-3000			
Panasonic	FP Series		FP, FP0, FP1, FP2, FP3, FP2SH FP10S/SH, FP-M, FP-e, FP-X			
	S7-200 Series	CP243-1, CP243-1 IT, SMART CPU CR40, SMART CPU SR20	CPU212/214/215/216 CPU221/222/224/226			
Siemens	S7-300/400 Series	CP343-1, CP343-1 IT, CPU315-2 PN/DP, CPU317-2 PN/DP, CPU319-3 PN/DP	CPU312/313/314/315/316/318 CPU412/413/414/416/417			
	S7-1200 Series	CPU1211C, CPU1214C				
Allen-Bradley (Rockwell)	SLC500/MicroLogix Series	MicroLogix 1100/1400 (Built-in Ethernet port), MicroLogix 1000/1200/ 1400/1500 (1761-NET-ENI Unit)	MicroLogix1000/1200/1400/1500 SLC 5			
,	CompactLogix/ControlLogix Series		1756-L61/63 1769-L20/30/31/32E/35E			
Schneider	TSX-Micro/Premium/Nano Series		TSX 37/P57/07			
Schilelaci	Twido Series		TWD LCAA/LMDA			
	Series 90-30		IC693CPU/CSE			
GE Fanuc	VersaMax/ VersaMax Micro & Nano Series		CPU001/002/005/E05 IC200UAL/UDD/UDR/UAA/UAR			
Delta	DVP Series		DVP-□□ES/EX/SS DVP-□□SA/SX/SC DVP-□□EH/EH2/SV			
LG (LS)	Master-K Series		K120s, K200s			
LG (LG)	XGT Series		XGB			
Modbus Modbus		Modbus TCP Slave	Modbus ASCII Modbus RTU Modbus RTU Slave Modbus RTU Extend OMRON:Temperature Controller etc.			

Note: 1. OMRON does not guarantee the normal operation of all PLCs in each series. The NB series can be connected to temperature controllers, inverters, and other devices. For details, refer to the NB Series Host Connection Manual (Cat.No V108).

<sup>2.</sup> Including models whose production were discontinued.

# **Terms and Conditions Agreement**

#### Read and understand this catalog.

Please read and understand this catalog before purchasing the products. Please consult your OMRON representative if you have any questions or comments.

#### Warranties.

- (a) Exclusive Warranty. Omron's exclusive warranty is that the Products will be free from defects in materials and workmanship for a period of twelve months from the date of sale by Omron (or such other period expressed in writing by Omron). Omron disclaims all other warranties, express or implied.
- (b) Limitations. OMRON MAKES NO WARRANTY OR REPRESENTATION, EXPRESS OR IMPLIED, ABOUT NON-INFRINGEMENT, MERCHANTABILITY OR FITNESS FOR A PARTICULAR PURPOSE OF THE PRODUCTS. BUYER ACKNOWLEDGES THAT IT ALONE HAS DETERMINED THAT THE PRODUCTS WILL SUITABLY MEET THE REQUIREMENTS OF THEIR INTENDED USE.

Omron further disclaims all warranties and responsibility of any type for claims or expenses based on infringement by the Products or otherwise of any intellectual property right. (c) Buyer Remedy. Omron's sole obligation hereunder shall be, at Omron's election, to (i) replace (in the form originally shipped with Buyer responsible for labor charges for removal or replacement thereof) the non-complying Product, (ii) repair the non-complying Product, or (iii) repay or credit Buyer an amount equal to the purchase price of the non-complying Product; provided that in no event shall Omron be responsible for warranty, repair, indemnity or any other claims or expenses regarding the Products unless Omron's analysis confirms that the Products were properly handled, stored, installed and maintained and not subject to contamination, abuse, misuse or inappropriate modification. Return of any Products by Buyer must be approved in writing by Omron before shipment. Omron Companies shall not be liable for the suitability or unsuitability or the results from the use of Products in combination with any electrical or electronic components, circuits, system assemblies or any other materials or substances or environments. Any advice, recommendations or information given orally or in writing, are not to be construed as an amendment or addition to the above warranty.

See http://www.omron.com/global/ or contact your Omron representative for published information.

#### **Limitation on Liability; Etc.**

OMRON COMPANIES SHALL NOT BE LIABLE FOR SPECIAL, INDIRECT, INCIDENTAL, OR CONSEQUENTIAL DAMAGES, LOSS OF PROFITS OR PRODUCTION OR COMMERCIAL LOSS IN ANY WAY CONNECTED WITH THE PRODUCTS, WHETHER SUCH CLAIM IS BASED IN CONTRACT, WARRANTY, NEGLIGENCE OR STRICT LIABILITY.

Further, in no event shall liability of Omron Companies exceed the individual price of the Product on which liability is asserted.

#### Suitability of Use.

Omron Companies shall not be responsible for conformity with any standards, codes or regulations which apply to the combination of the Product in the Buyer's application or use of the Product. At Buyer's request, Omron will provide applicable third party certification documents identifying ratings and limitations of use which apply to the Product. This information by itself is not sufficient for a complete determination of the suitability of the Product in combination with the end product, machine, system, or other application or use. Buyer shall be solely responsible for determining appropriateness of the particular Product with respect to Buyer's application, product or system. Buyer shall take application responsibility in all cases.

NEVER USE THE PRODUCT FOR AN APPLICATION INVOLVING SERIOUS RISK TO LIFE OR PROPERTY OR IN LARGE QUANTITIES WITHOUT ENSURING THAT THE SYSTEM AS A WHOLE HAS BEEN DESIGNED TO ADDRESS THE RISKS, AND THAT THE OMRON PRODUCT(S) IS PROPERLY RATED AND INSTALLED FOR THE INTENDED USE WITHIN THE OVERALL EQUIPMENT OR SYSTEM.

# **Programmable Products.**

Omron Companies shall not be responsible for the user's programming of a programmable Product, or any consequence thereof.

#### Performance Data.

Data presented in Omron Company websites, catalogs and other materials is provided as a guide for the user in determining suitability and does not constitute a warranty. It may represent the result of Omron's test conditions, and the user must correlate it to actual application requirements. Actual performance is subject to the Omron's Warranty and Limitations of Liability.

## **Change in Specifications.**

Product specifications and accessories may be changed at any time based on improvements and other reasons. It is our practice to change part numbers when published ratings or features are changed, or when significant construction changes are made. However, some specifications of the Product may be changed without any notice. When in doubt, special part numbers may be assigned to fix or establish key specifications for your application. Please consult with your Omron's representative at any time to confirm actual specifications of purchased Product.

#### **Errors and Omissions.**

Information presented by Omron Companies has been checked and is believed to be accurate; however, no responsibility is assumed for clerical, typographical or proofreading errors or omissions.

Note: Do not use this document to operate the Unit.

**OMRON Corporation Industrial Automation Company** 

Kyoto, JAPAN

Contact: www.ia.omron.com

Regional Headquarters OMRON EUROPE B.V. Wegalaan 67-69, 2132 JD Hoofddorp

The Netherlands
Tel: (31)2356-81-300/Fax: (31)2356-81-388

OMRON ASIA PACIFIC PTE. LTD. No. 438A Alexandra Road # 05-05/08 (Lobby 2), Alexandra Technopark, Singapore 119967 Tel: (65) 6835-3011/Fax: (65) 6835-2711

OMRON ELECTRONICS LLC 2895 Greenspoint Parkway, Suite 200 Hoffman Estates, IL 60169 U.S.A. Tel: (1) 847-843-7900/Fax: (1) 847-843-7787

OMRON (CHINA) CO., LTD.

Connon (Crinka) Co., ETD.

Room 2211, Bank of China Tower,
200 Yin Cheng Zhong Road,
PuDong New Area, Shanghai, 200120, China
Tel: (86) 21-5037-2222/Fax: (86) 21-5037-2200

**Authorized Distributor:** 

© OMRON Corporation 2011-2016 All Rights Reserved. In the interest of product improvement, specifications are subject to change without notice.

CSM\_9\_2\_0417 Cat. No. V412-E1-07

0916 (1211)